

Data submitted for 2018-2019 school year

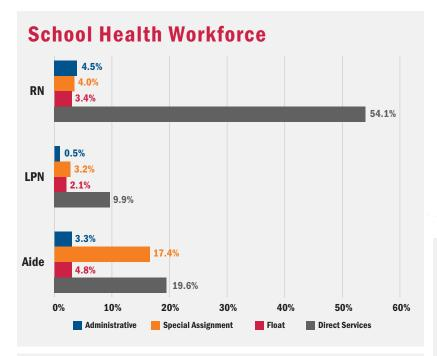


Description & Participation in Every Student Counts!

Every Student Counts! is a national data initiative to advance student health through data. The focus of the program is strengthening school nurses' ability to collect and use data to direct personal practice, as well as to advocate for students. All school nurses are invited to participate.

- Uniform data points are collected to better understand student health nationally
- Additional data points will be added
- All 50 states are participating in Every Student Counts! at some level (see map)
- Each data point category had a different response rate
- Due to the variance in state participation (n=29) data are not generalizable

Participation in Every Student Counts!



Students Diagnosed with Chronic Conditions



Asthma 96.1/1000



Diabetes

Type 1: 5.3/1000

Type 2: 0.8/1000

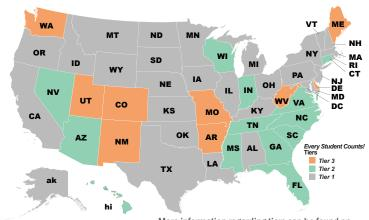


Seizure Disorder



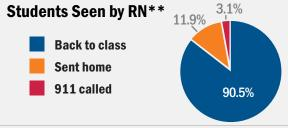
Life Threatening Allergy

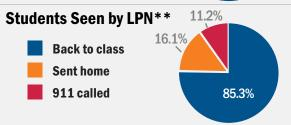
10.8/1000 36.8/1000

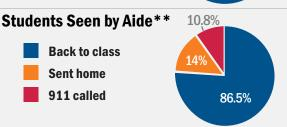


More information regarding tiers can be found on nasn.org/everystudentcounts/tiered-programming

Health Office Visit Outcomes*







^{*}Visits were not equal among professionals.

^{**}Percentages add up to over 100% because state averages were used to calculate percentages and the rounding causes the numbers to be more than 100%.