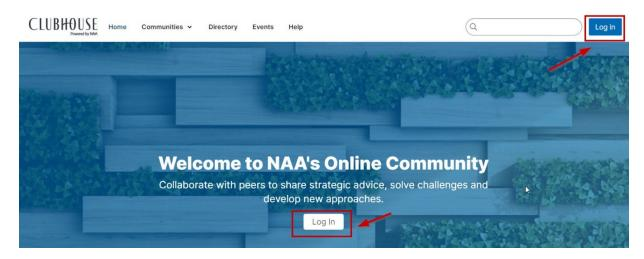
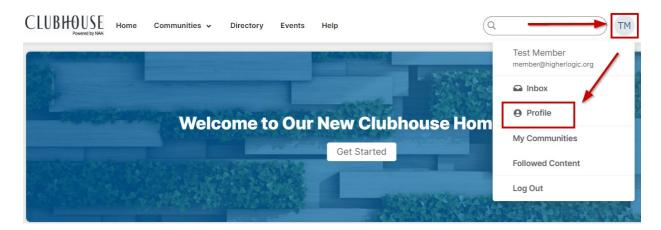


Update Your Profile

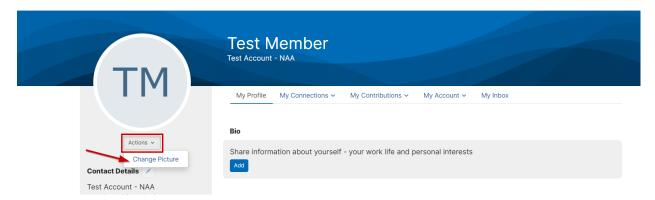
Step 1: Log in to Clubhouse (<u>clubhouse.naahq.org</u>) using your NAA Account login credentials.



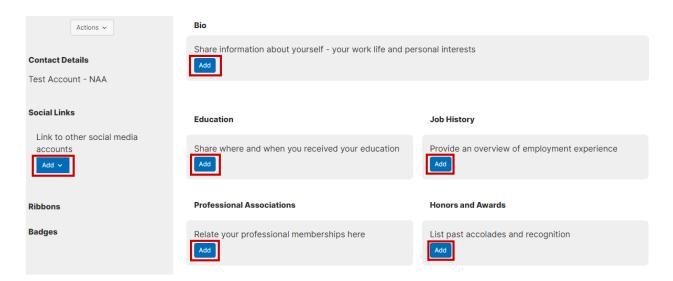
Step 2: Click on the profile icon in the top right corner and select "Profile."



Step 3: Update your **Profile Picture** by selecting "**Actions**" under the profile placeholder image, and then select "**Change Picture**" from the drop-down.



Step 4: Share information about yourself with your fellow Clubhouse Community members through your **Clubhouse profile** by clicking the **"Add" button** under each profile element.



→ Note: Your contact details are updated through your NAA Account. Please do not update your contact details in Clubhouse (the system will revert contact details to your NAA Account info). All contact details should be updated through your NAA Account.



DET Clubhouse Contacts

Alyra Donisvitch - adonisvitch@naahq.org
James Betterson - jbetterson@naahq.org