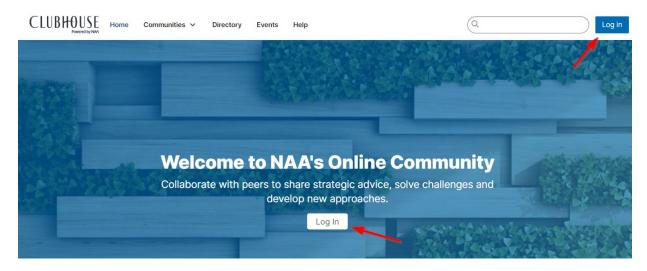


Navigating Clubhouse: A Guide for Affiliates

Logging into Clubhouse

Visit <u>clubhouse.naahq.org</u>. Click "**Log in**" in the top right corner or the center of the page. You will use the same email address and password you use to sign into your main NAA account.



If you need help logging in to Clubhouse, please contact Teri Bilby (tbilby@naahq.org) or Linda Snell (lsnell@naahq.org).

Need an NAA Account?

If you don't have an NAA account, please create one on the main NAA website.

Step 1: Visit <u>naahq.org</u> and click "<u>My Account</u>" in the top right corner.



Step 2: Select "Create an Account" and follow the prompts to create your account.

→ Important: Once you've created your NAA account, email <u>Teri Bilby</u> or <u>Linda Snell</u> so they can apply permission settings to your account to allow access to your Clubhouse communities.


Log In Email			
Password			
a,			
	Log li	1	
Forgot My Password			
Find My Account			
Create an Account			

Find the Affiliate Clubhouse Communities

To navigate to the Affiliate Exchange - All Affiliate Staff Community, Affiliates – Association Executives Community, or other affiliate subgroup communities, you will need to do one of the following:

→ Note: Only Association Executives and approved NAA Staff can access the Association Executives Clubhouse Community.

Option 1: When first logging in, you will be automatically taken to the Clubhouse Homepage. From there, click on **My Communities** to view and access the different communities you belong to in Clubhouse.



Option 2: If you have already navigated to one of the affiliate community groups (e.g., the Affiliate Exchange - All Affiliate Staff Community) but would like to **view a different affiliate community**, click on the **Communities** drop-down and select the affiliate subgroup you'd like to navigate to.



There are currently four communities for affiliate staff and AEs in Clubhouse:

- Affiliate Exchange All Affiliate Staff: All affiliate staff are automatically placed in this
 community. In this community, you can access all affiliate resources and engage in discussions
 with your fellow affiliates.
- 2. Affiliates Association Executives: Only AEs can belong to this community. All AEs are automatically placed in this community.
- **3.** Affiliates Advocacy Staff [Affiliate Subgroup]: All affiliate staff can join this community. In this community, you can access advocacy resources for affiliate staff and engage in discussions with other members of the Affiliates Advocacy Staff Community.
- **4.** Affiliates Education Staff [Affiliate Subgroup]: Any affiliate staff can **join** this community. In this community, you can access all affiliate resources related to NAAEI and engage in discussions with other members of the Affiliates Education Staff Community.

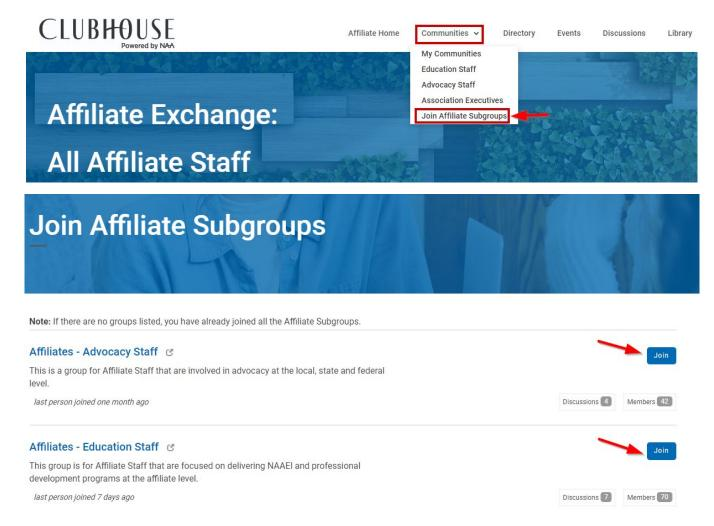
Join Affiliate Subgroup Communities

If you want to join an affiliate subgroup community, you will need to do one of the following:

Option 1. If you just logged in to Clubhouse and are on the Homepage, click on the **Communities** drop-down and select **Suggested Communities**. You can join the Affiliate Subgroups from that page.



Option 2: If you have already navigated to one of the affiliate community groups (e.g., the All Affiliate Staff community), click on the **Communities drop-down** and select **Join Affiliate Subgroups**. Then, click **Join** next to the subgroup you'd like to join.

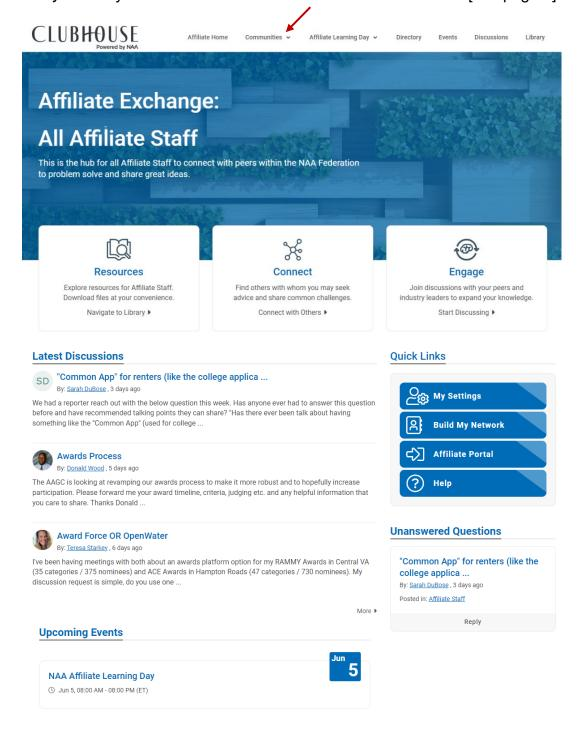


What do the Affiliate Communities Offer?

From the homepage of each community, you'll be able to access the community's Library resources, connect with fellow community members through the Directory, engage in discussions, view upcoming events, and update your profile/settings.

To switch between your communities, click the Communities drop-down and select the community you want to view.

→ Please Note: you must **sign in** to view content in your Clubhouse Communities. In addition, you need to **join** the *Affiliates* – *Education Staff Community and Affiliates* – *Advocacy Staff Community* before you can access the content in those communities [see page 3].



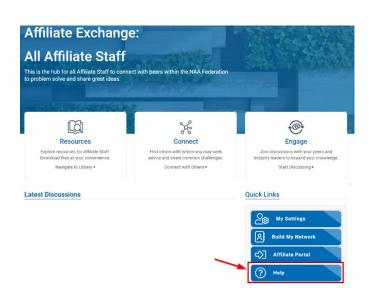
Get Help with Clubhouse:

If you need help completing your profile, posting a message, setting email notifications, and such, go to the Help page.

There is a Help button under Quick Links on the homepage of each of the Affiliate Communities.

Clubhouse Help Contacts:

Alyra Donisvitch - adonisvitch@naahq.org
James Betterson - jbetterson@naahq.org



NAA Staff Contact Information

Affiliate Exchange – All Affiliate Staff Community

<u>Linda Snell</u> – Account Access, Site Navigation, Resource Library, Discussions, General Questions/Feedback

<u>Teri Bilby</u> – Account Access, Site Navigation, Resource Library, Discussions, General Questions/Feedback

Affiliates – Association Executives Community

<u>Linda Snell</u> – Account Access, Site Navigation, Resource Library, Discussions, General Questions/Feedback

<u>Teri Bilby</u> – Account Access, Site Navigation, Resource Library, Discussions, General Questions/Feedback

Affiliates - Advocacy Staff Community

Nicole Upano - Resource Library, Discussions, General Questions/Feedback

Benjamin Harrold - Resource Library, Discussions, General Questions/Feedback

Affiliates - Education Staff Community

Veronica Johnson - Resource Library, Discussions, General Questions/Feedback

<u>Elizabeth Zolotukhina</u> – Resource Library, Discussions, General Questions/Feedback